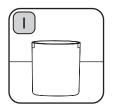
HOW TO USE YOUR EcoPress



Place the EcoPress™ Bucket on a flat surface

Lift the Pusher and remove

the paper gasket (applicable

for Dualit aluminum capsules)



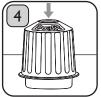
Line up the markings on the Lid and Bucket and twist to lock in place

Remove the capsule

6



Place the used aluminium coffee capsule, foil side down over the hole on the Lid

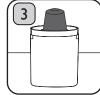


Place the Pusher over the Bucket and apply downward pressure with both hands



Rinse off the remaining coffee grounds from the

Recycle the aluminium coffee grounds*





aluminium capsule



capsule, paper gasket &



- We recommend you rinse your capsules in a colander with your washing up water.
- The coffee grounds collected in the bucket can be home composted, placed in a food waste bin or general waste bin.

DON'T FORGET TO REGISTER YOUR PRODUCT

HOW TO CLEAN

YOUR EcoPress

bin or general waste bin.

*The coffee grounds can be home

composted, placed in a food waste

The Bucket will hold the coffee grounds

of 10 aluminium coffee capsules.

The EcoPress™ is suitable for the

top rack of the dishwasher, on a sub 40 degree wash cycle.

DUALIT.COM/REGISTER

Register my appliance



Warning - only suitable for use with used aluminium coffee capsules Warning - allow capsules to cool completely before using the EcoPress. Capsules will be hot immediately after extraction.

Dualit®











Dualit®

EcoPressTM

ALUMINIUM CAPSULE RECYCLER



Dualit

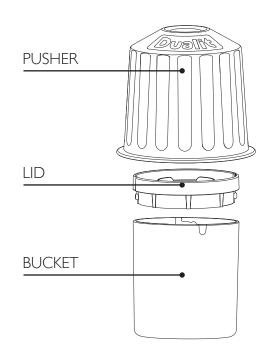
EcoPress

ALUMINIUM CAPSULE RECYCLER

Recycling your used aluminium coffee capsules is easy with Dualit's EcoPress™.

Simply EcoPress your used aluminium capsules, rinse and pop into your recycling bin at home.

KNOW YOUR EcoPress











MILK FROTHING JUG

CUPS

SET OF 2 - CAPPUCCINO, LATTE, DOPPIO AND ESPRESSO









RISTRETTO LUNGO AMERICANO



INTENSE



BLEND



